


X60 线色功能 The line for X60 controller









Connect the black and brown lines of the A controller and B controller. The functoin is speed limitation.



Connect the blue lines of the A controller and B controller. It is the anti-theft signal line.



Connect the orange, white, purple and blue lines of the A controller and B controller. It is the communication line.



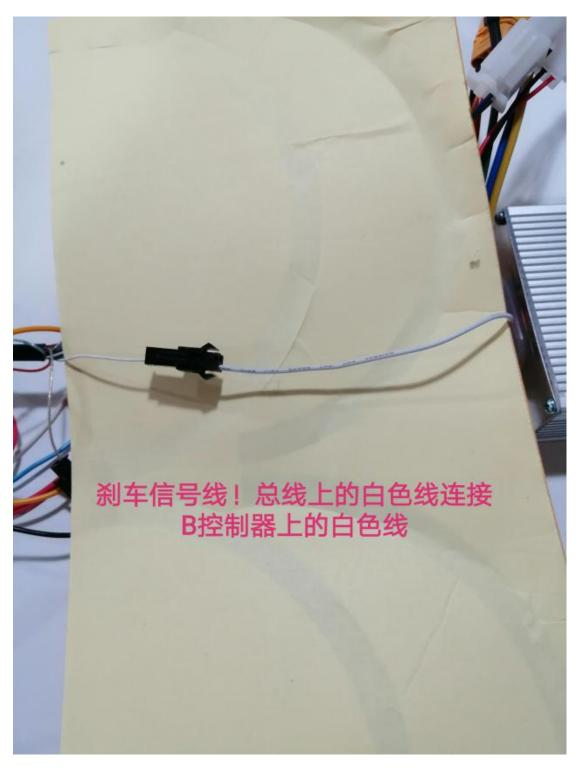
Connect the orange and white lines of the A controller and white line of the connection line. It is the brake light line.



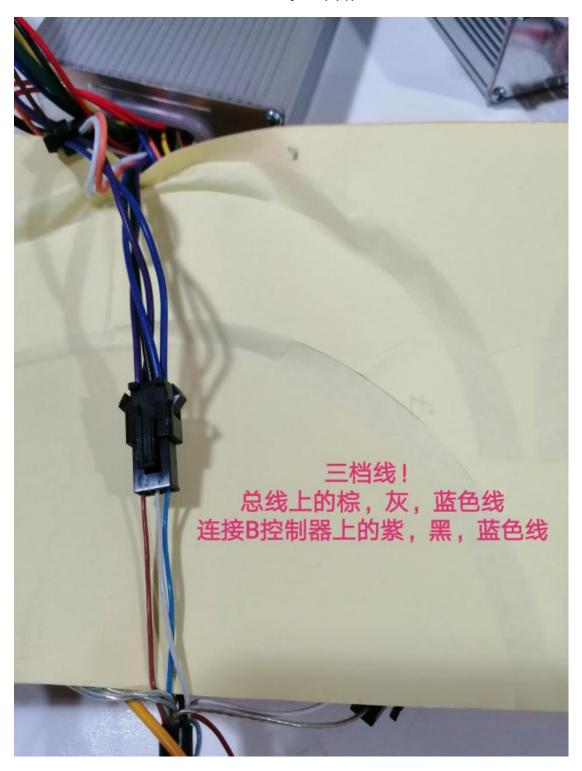
The alarm'plug from B controller



Electronic brake plug (EBS) from A and B controller. Connect it as the picture.



Connect the white line from the wire and the white line from the B controller. It is the brake signal line.



Connect the brown, grey and blue lines from the wire with the purple, black and blue lines from the B controller. It is the brake signal line.

It is the three levels speed line.



Connect the black, red and yellow lines from the wire with the black, orange and yellow lines from the B controller. It is the display line.



Connect the purple, pink and green lines from the wire with the red, green and black lines from the B controller. It is the throttle line.




Connect the black, red and yellow lines with the black, orange and white lines from the conversion cable. It is the voltage converter.



Converter power cord Connect the orange and black lines with orange and black lines from A controller or B controller.



Converter cable
Connect the white line with fuse box.
Connect two blue lines from fuse box with the red lines from wire and yellow line from connection line.



Converter cable Connect the black line with black line from connection line.



Connection line

Connect 4 red and black light lines with the front white light and sidelighgts.

Connect the yellow and white line with the brake light. Connect the blue and black lines with the taillight.



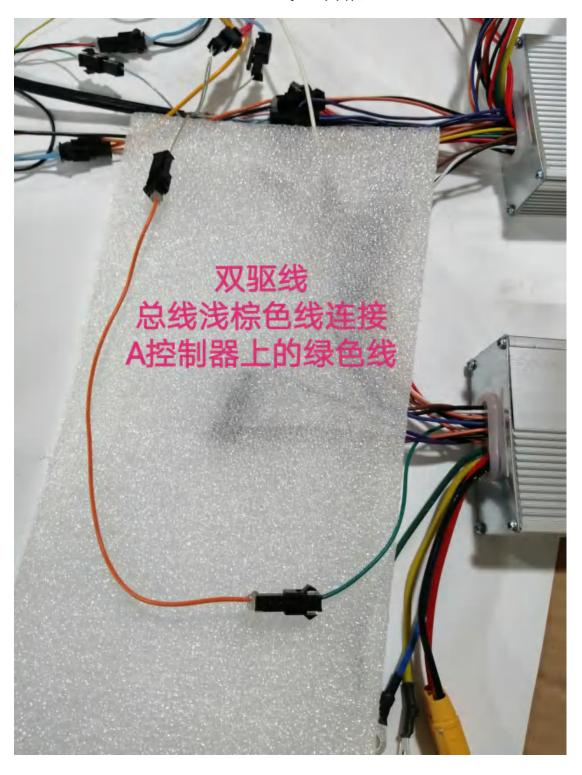
front white line



Headlight connection line Connect the green speaker line with the light blue from wire. Connect the black light line with the blue and black lines from connection line.



Connection line Connect the blue light wire with the light yellow line from the wire. Connect two red bike lights with the light green and sliver line.



Dual drive line Connect the brown line from wire with the green line from the A controller.